

O ICOM

IC-F5061D (IDAS digital VHF transceiver)

IC-F6061D (IDAS digital UHF transceiver)
IC-F6061











LTR™ Conventional IDAS™ Digital IDAS™ Trunking 512 ch / 128 zones

Conventional/ LTR™ mode

IDAS conventional (With UT-126H)

IDAS digital (With UT-126H)

2-Tone, 5-Tone CTCSS, DTCS


VHF 50W, UHF 45W Output

IP54 (Controller only)

Full dot-matrix LCD



# Conventional/IDAS Digital\*/ IDAS Trunking\*/LTR — Multi-Mode Land Mobile!



VHF TRANSCEIVERS 50W IC-F5061/D

UHF TRANSCEIVERS 45W





## MDC 1200 compatible

PTT ID, selective call (Selcall) and emergency call features are available with the built-in MDC signaling.

The PTT ID function sends your unit ID number when you push (or release) the PTT button. The received ID number can be decoded as a user name using the alias table. Selective calling enables you to call individuals or groups, depending on your needs. The emergency call feature allows you to send and repeat an emergency message to dispatch until the dispatch responds to it. In these situations, the radio can transmit anything the microphone hears and the dispatcher can monitor the background sounds. Radio check, status, message, radio stun/revive and call log features are also available.

## IDAS<sup>™</sup> system digital mode ready

IDAS (Icom digital Advanced System) is Icom's digital conventional and trunking system using the NXDN™ common air interface. It has useful calling features including selective calling, status message, radio stun/revive/kill, etc,. The IC-F5061 series provides 2 optional slots: one for the UT-126H digital unit and one for an additional option board. See the IDAS brochure for details.

### **Detachable front panel**

With the optional remote control kit, RMK-3 and separation cable, the front panel of the radio can be detached from the main unit. It allows for flexible installation even in limited installation space. Separation cable length is selectable from 1.9m, 3.0m and 8.0m\*.

\* 6.2ft, 9.8ft and 26.2ft respectively.

#### Dot matrix, multi-function LCD

With a high contrast dot matrix display, upper and lower case characters can be easily distinguished. You can change the display setting to show one line and 12 characters, or two lines and 24 characters via programming. LCD backlighting is standard.



Two line setting display example.

## Front mounted speaker

4 watts (typ.) front mounted speaker delivers clear and loud audio. The built-in audio compander improves the signal to noise ratio.

# IP54 dust-protection and splash resistance (Controller only)

The rugged die-cast chassis and polycarbonate front panel are resistant to shock and vibration. When used with the optional separation kit, the remote control head has dust-protection and splash resistant construction, equivalent to IP54.

# Wide frequency range and large channel capacity

The IC-F5061 series covers a wide frequency range in one version (VHF 136–174 MHz, UHF 400–470MHz or 450–512 MHz). The 512 memory channel capacity with 128 zones allows you to divide and store a variety of flexible channel groupings.

# Basic LTR™/Conventional mode operation

Group, selective, and phone calls are all available in LTR $^{\text{m}}$  mode. Get efficient trunking operation without the need for any optional module.

# Multiple 2-Tone, 5-Tone signalings

The built-in 2-Tone and 5-Tone capabilities allows you to send a tone code with your call and decode multiple tone codes on a channel. 40 pairs of CTCSS/ DTCS memory channels are available.

#### **Voting operation**

The voting operation detects the signal strength level of repeater sites and automatically selects the strongest station or the first station to exceed the preset signal level. This is useful for roaming between 2 or more repeater sites.

#### **Enhanced scanning**

While scanning, you can program which Tx channel you want when you press PTT button. Start channel, last detected channel, priority or a preprogrammed channel are selectable. In addition, the nuisance delete function temporary removes a busy channel from the scanning list.

## Built-in inversion-type voice scrambler

The built-in inversion type voice scrambler provides secure conversation. When a more secure system is required, the 32 code non-rolling-type voice scrambler UT-109R and 1020 code rolling type UT-110R are available as an option.

\* Inversion type voice scrambler is not compatible with UT-109/UT-110 voice scrambler.

## D-sub accessory connector

The IC-F5061 series has a D-SUB 25 pin ACC connector for connecting various external devices.



#### Other features

- Advanced scanning functions including Tx channel, talk back and mode dependent scan
- 8 DTMF autodial memories and ANI function with DTMF
- · Self-grounding microphone HM-148G
- · Power on password · Embedded ESN
- Radio stun, kill and revive functions disable or re-enable a lost or stolen unit over the air
- · Busy repeater lockout function
- Surveillance function temporarily turns off the LED backlight and beep sound
- Convenient key assign sticker is supplied
- · Microphone hanger action programmable
- · Ignition sensing line
- ±1ppm frequency stability
- Lone worker function
- · Escalarting alert
- · Flash CPU for future upgrade and more...

## IC-F5061/D • IC-F6061/D

#### **SPECIFICATIONS**

#### **GENERAL**

Frequency range

IC-F5061 136-174MHz 400-470MHz IC-F6061 450-512MHz

 Number of channels · 512 channels/ 128 zones

 Channel spacing : 12.5/25kHz. 15/30kHz

6.25kHz (option)

· PLL channel step : 2.5kHz, 3.125kHz

· Antenna impedance

 Operating Temp. range : -30°C to +60°C ; -22°F to +140°F

· Power supply requirement: 13.6V DC nominal

Current drain (approx)

50W/45W 14 0A Rx Max. audio 1200mA Stand-by

• Dimensions (W×H×D) : 160×45×150 mm (projections not included) ;  $6\frac{5}{16} \times 1^{25}\frac{32}{32} \times 5^{29}\frac{32}{32}$  in

 Weight (approx.) : 1.31kg; 2.9lb

Measurements made in accordance with EIA-152C/204D, TIA-603 (for Analog). All stated specifications are subject to change without notice or obligation.

#### **TRANSMITTER**

 Output power (approx) : 50W (VHF) 45W (UHF)

Max. frequency deviation: ±5.0/2.5kHz (Wide/Narrow)

 Frequency error : ±1.0ppm Spurious emissions : 75dB typ

• FM Hum and Noise : 46/40dB typ. (Wide/Narrow) · Adjacent channel power: 70/60dB min. (Wide/Narrow)

· Audio harmonic distortion: 3% typ. (40% deviation) · Modulation limiting : 70-100% of Max. deviation

• Ext. microphone impedance :  $600\Omega$  (8-pin modular)

#### Applicable U.S. Military Specifications & IP Rating

Standard	MIL 810 F	
	Method	Proc.
Low Pressure	500.4	I, II
High Temperature	501.4	I, II
Low Temperature	502.4	I, II
Temperature Shock	503.4	I
Solar Radiation	505.4	I
Rain (Blowing/Drip)*	506.4	I, III
Humidity	507.4	-
Salt Fog	509.4	_
Dust Blowing	510.4	I
Vibration	514.5	I
Shock	516.5	I, IV

nt MIL-STD-810-C, -D, and -E

Also meets equivariant to a linguist support of the linguist support s

#### RECEIVER

· Sensitivity FM (W/N) : 0.25 µV typ. (at 12dB SINAD) Digital : 0.20µV typ. (at 5% BER)

· Squelch sensitivity : 0.25 µV typ. (at threshold) · Adjacent channel : 85/75dB typ. (Wide/Narrow) selectivity

· Spurious response : 90dB typ. : 77dB typ. Intermodulation

: 50/45dB typ. (Wide/Narrow) · Hum and noise ratio · Audio output power : 4W typ. at 5% distortion with a

4Ω load

• External speaker connector: 2-conductor 3.5 (d) mm

 $(\frac{1}{8}'')/4\Omega$ 

#### **Supplied Accessories**

- · Hand microphone, HM-148G · DC power cable
- · Microphone hanger
- · Mounting bracket kit
- · Key assign stickers

#### **OPTIONS**

Some options may not be available in some countries. Please ask your dealer for details.



: Regular hand microphone

HM-152T : DTMF microphone

HM-148G: Heavy duty dynamic microphone. Self-grounding type. Same as supplied.

HM-148T: Heavy duty dynamic microphone with DTMF keypad. Self-grounding type.




Convenient for dispatching, equipped with monitor switch.



SP-5 : Large external speaker. SP-10: Mid sized external speaker


SP-22: Compact and easy-to-install external speaker.



RMK-3: For front panel detachment installation.

Use with one of the following cables: OPC-609 (1.9m; 6.2ft), OPC-607 (3m; 9.8ft), OPC-726 (5m; 16.4ft), or

OPC-608 (8m; 26.2ft)



UT-109R: Non-rolling type. Up to 32 scrambling codes are available. UT-110R: Rolling type. Up to 1020 scrambling codes are available. UT-126H: Digital unit. Provides IDAS digital capability.

URL: http://www.icom.co.jp/world/index.html

lcom, lcom Inc. and the Icom logo are registered trademarks of Icom Incorporated (Japan) in the United States, the United Kingdom, Germany, France, Spain, Bussia and/or other countries, IDAS, are trademarks of Icom Incorporated. NXDN is a trademark of Icom Incorporated and Kenwood Corporation. LTR is a trademark of E.F. Johnson Company. All other trademarks are the properties of their re spective holders

## ICOM Inc. 1-1-32, Kami-minami, Hirano-ku, Osaka 547-0003, Japan Phone: +81 (06) 6793 5302 Fax: +81 (06) 6793 0013

Icom America Inc. 2380 116th Avenue NE. Bellevue, WA 98004, U.S.A. Phone: +1 (425) 454-8155 Fax: +1 (425) 454-1509 mail: sales@icomamerica.com E-mail: sales@icomamerica.com
URL: http://www.icomamerica.com

#### Icom Canada

Expert Mobile Communications, 8701 112 Street, Grande Prairie, A.B., T8V 6A4, Canada Phone: +1 (780) 539-3962

E-mail: customerservice@expertmobile.ca URL: http://www.expertmobile.ca

#### Icom (Australia) Pty. Ltd.

Unit 1 / 103 Garden Road, Clayton, VIC 3168 Australia Phone: +61 (03) 9549 7500 Fax: +61 (03) 9549 7505 E-mail: sales@icom.net.au URL : http://www.icom.net.au

#### Icom New Zealand

146A Harris Road, East Tamaki, Auckland, New Zealand Phone : +64 (09) 274 4062 Fax : +64 (09) 274 4708 E-mail:inquiries@icom.co.nz URL:http://www.icom.co.nz

#### Icom (Europe) GmbH

Communication Equipment Himmelgeister Str. 100, D-40225 Düsseldorf, Germany Phone: +49 (0211) 346047 Fax: +49 (0211) 333639 E-mail : info@icomeurope.com
URL : http://www.icomeurope.com

#### Icom Spain S.L.

Ctra. Rubi, No. 88 "Edificio Can Castanyer" Bajos A 08174, Sant Cugat del Valles, Barcelona, Spain Phone: +34 (93) 590 26 70

: +34 (93) 589 04 46 E-mail: icom@icomspain.com : http://www.icomspain.com

#### Icom (UK) Ltd.

Unit 9. Sea St., Herne Bay, Kent CT6 8LD LLK Phone: +44 (01227) 741741 Fax: +44 (01227) 741742 E-mail: info@icomuk.co.uk URL: http://www.icomuk.co.uk

#### Icom France s.a.s.

Zac de la Plaine, 1 Rue Brindejonc des Moulinais, BP 45804, 31505 Toulouse Cedex 5, France Phone: +33 (5) 61 36 03 03 Fax: +33 (5) 61 36 03 00

#### Icom Polska

81-850 Sopot, ul. 3 Maja 54, Poland Phone : +48 (58) 550 7135 Fax : +48 (58) 551 0484 E-mail : icompolska@icompolska.com.pl : http://www.icompolska.com.pl

#### Asia Icom Inc.

6F No. 68. Sec. 1 Cheng-Teh Road. Tainei, Taiwan, R.O.C Falser, Hawari, R.O.C.
Phone: +886 (02) 2559 1899
Fax : +886 (02) 2559 1874
E-mail: sales@asia-icom.com
URL : http://www.asia-icom.com

#### Beijing Icom Ltd.

10C07, Long Silver Mansion, No.88, Yong Ding Road, Haidian District, Beijing, 100039, China Phone: +86 (010) 5889 5391/5392/5393 Fax: +86 (010) 5889 5395 E-mail: bjicom@bjicom.com

URL: http://www.biicom.com

Your local distributor/dealer:

Count on us!